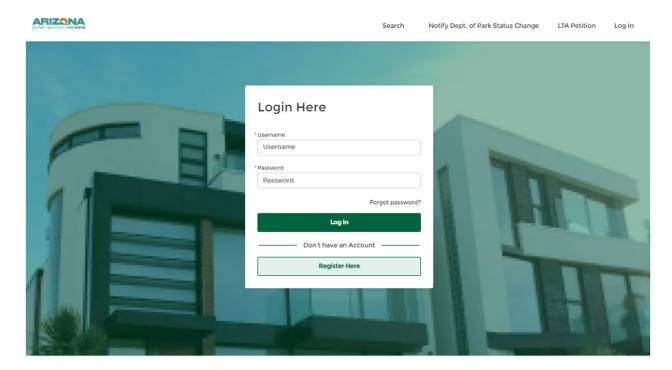
INSTRUCTIONS FOR COMPLETING & SUBMITTING SPECIAL USE INSTALLATION PERMIT APPLICATION

The Special Use Installation Permit Application must be submitted online through the E-Licensing portal: https://azmhbd.force.com/MHD



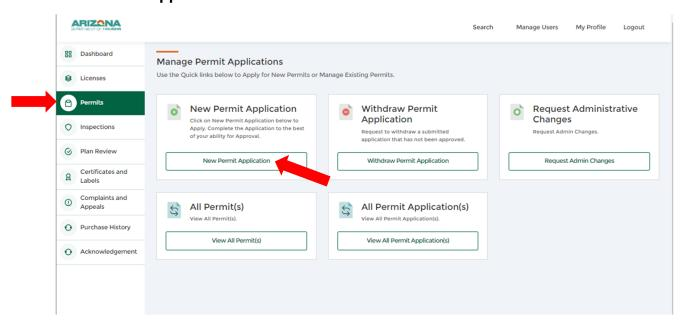
Instructions for creating an account on the E-Licensing portal:

https://housing.az.gov/sites/default/files/Portal-User-Guide.pdf

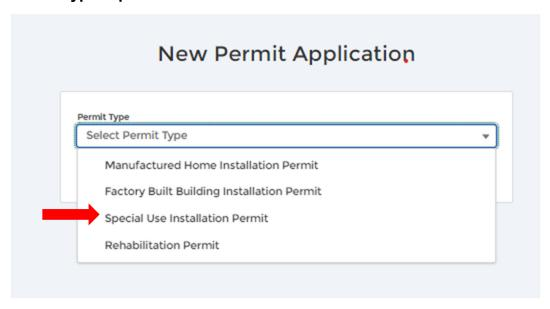
Once your account has been created and you have logged into your account you will select the following options:

Permits on the left side of the dashboard.

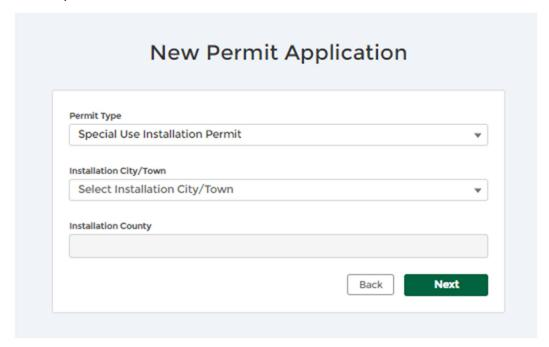
New Permit Application



Permit type: Special Use Installation Permit



Installation City/Town -Select the City/Town where the building is going to be set from the drop down list.



Fill out the Special Use Permit Application —Provide the information as noted OWNER INFORMATION

Owner name – Individual or Company

Email address

Mailing address

Telephone number

INSTALLATION ADDRESS

BUILDING INFORMATION

Event Date -Event start and end date

Manufacturer Name

Serial Number

Manufacturer Certificate Number –Certificate number affixed to the building by the manufacturer

Unit Size

SCOPE OF WORK & REQUIRED LICENSES

Installer/Dealer license information – OMH licensed Installer/Dealer is required for each Installation Permit.

Check all applicable boxes for all scope of work to be performed.

Provide company name, license number and email address of each entity performing each scope of work item selected.

REQUIRED INFORMATION:

Dealer Information

Responsible Party – OMH licensed Installer/Dealer License is required

The Responsible Party must ensure all required permits from the local jurisdiction and approved plans have been obtained prior to commencing any work. Responsible Party must request all required inspections and ensure all work to be inspected is accessible at time of inspection. A.A.C. R4-34-801 (A)-(K)

DOCUMENTS UPLOAD

Map of the Installation Site

PAY and SUBMIT

Make the payment using your Debit, Credit Card or Electronic Check. Refer to the current Fee Schedule for the permit cost.

Once the payment has been made, you must select the "Submit" button.

